



2015 Police Catalog \\\\

All Whelen lenses & domes are hard-coated to minimize environmental damage from sand, sun, salt, and road chemicals

## Table Of Contents

Lightbars 04-12

Dash & Deck 13-15

Lightheads 16-27

**Traffic Advisor**™ 28

**Motorcycle** 29

Sirens & Speakers 30-35

Controls & Switches 36

Flashers 37

**Certifications** 38

**Alphabetical Index** 39





#### History of Whelen Engineering Company, Inc.



1952 George W. Whelen invents the first rotating aircraft "anti-collision" beacon in his garage in Deep River, Connecticut.



1956 The Rota-Beam™ a rotating magnetic mounted automotive beacon is developed for use by Police, Public Works and Fire departments

## 1952-1978

1963 Whelen becomes the first in the industry to utilize strobe light technology.

1968 Whelen moves from the garage workshop on Kirtland Street to a facility on Winter Avenue in Deep River



1975 Whelen releases it's first fully enclosed lightbar, the 6000 Series



1978 The 8000 Series a strobe enclosed crossbar. is released



1983 Whelen introduces the low profile Edge 9000®, the first fully enclosed lightbar with an aluminum I-Beam construction.

1983-1998

1984 Whelen moves from Deep River, Connecticut to its current Corporate Headquarters in Chester, Connecticut.

**1987** A second manufacturing plant is added in Charlestown, New Hampshire.

1988 Transformer winding is introduced, using automated winding machines in order to increase part supply.

The tool and die machine shop begins as a servicing shop for parts before they are run in molding. Today, 90% of all molding tools are made in-house from raw steel.

1991 The New Hampshire plant expands to house plastic injection molding equipment, which manufactures all plastic parts, from optical grade polycarbonate to thermally conductive

composites.



1998 FastTrax™, a lightbar designed to fit the contours of the Pontiac Grand Prix pace car, is released for the 50th anniversary of NASCAR®.

2000 Whelen introduces the Liberty™, the first all LED lightbar.



2003 Whelen implements surface mount technology, in which electric components are deposited on PCB utilizing robotic nozzles. All testing and programming of PCB is done in a continuous automated line

2004 Whelen develops the Pioneer™ all LED floodlight for Fire Truck and Ambulance applications.



2005 Whelen becomes the entitlement sponsor of the NASCAR® Whelen Modified Tour and the NASCAR Whelen Southern Modified Tour. Whelen also begins sponsorship as the Official Warning Lights of NASCAR.



2007 Sheet metal fabrication is implemented, utilizing lasers to create brackets and a wide variety of metal components used in almost every Whelen product. A 5 axis laser is used to cut complex metal parts that do not come in a flat sheet.

Whelen becomes the entitlement sponsor of the NASCAR Whelen All American Series

2008 Powder coating technology is implemented, which uses an automated line including washing, drying, applying powder, and oven baking.

2000-2008

2011 The production machine shop opens, housing 26 machines, 5 axis mills, lathes with live tooling, and screw machines. Parts made from raw housing or machined casting go into many finished products.

Hard coating technology develops, which utilizes an automated line where UV, abrasion, and chemical resistant coating is applied to all plastic lensing.

2012 Vacuum metalizing technology develops. Within a sealed chamber, all reflectors are coated with a thin layer of pure vaporized aluminum. Bringing this process in-house yields a 10% increase in light output due to improved surface quality and purity.

2012 Silicone molding is implemented. Still a liquid injected molding process, silicone allows for use of parts that need to be flexible and water resistant. This material is often utilized to make a watertight seal in an assembly.

2013 The next generation Rota-Beam is released.

Whelen becomes the entitlement sponsor of the NASCAR Whelen Euro Series. 2014 Whelen opens the only environmentally friendly printed circuit board manufacturing facility in North America with zero hazardous emissions.

Whelen enters the Off-Road market with the Continuum™ Super-LED



2015 Action Express Racing fields the No. 31 Whelen Corvette Daytona Prototype in the 2015 IMSA TUDOR United Sports Car Championship season.



2011-2015



# Legacy® Series



## FEATURES

- Single color Linear Super-LED®
- Advanced Thermal Design reduces the stress on LEDs during extended dwell time
- One piece UNI-DOME construction with a single sealing point assures lightbar integrity in all weather conditions
- Hard-coated lenses resist environmental damage from sand, sun, salt, and road chemicals
- Plug & Play into Whelen WeCan® controllers
- Clear outer lenses standard (available with Smoked or color lenses)
- Optional photocell automatically dims the lightbar at night and still meets SAE Class 1 requirements in low power mode
- Optional Traffic Advisor<sup>™</sup> available in single or DUO™ color
- Many options available; consult current price list or WeCad™ build-a-bar software
- Five year HDP® Heavy-Duty Professional warranty

## SPECS

- 12 VDC
- SOLO Corner Amps 1.26/peak and 0.50/avg per corner
- SAE Class 1 Certified
- Size: 1-5/8" (41mm) H x 11-5/16" (287mm) D

- All warning lightheads are true DUO+, whether one color or two. Each segment can be operated independently or at the same time, without loss of intensity
- Advanced Thermal Design reduces the stress on LEDs during extended dwell time
- One piece UNI-DOME construction with a single sealing point assures lightbar integrity in all weather conditions
- Hard-coated lenses resist environmental damage from sand, sun, salt, and road chemicals
- Photocell is optional
- Plug & Play into Whelen WeCan® controllers
- Clear outer lenses standard (available with Smoked lenses)
- Optional Traffic Advisor<sup>™</sup> available in single or DUO™ color
- Many options available; consult current price list or WeCad build-a-bar software
- Five year HDP Heavy-Duty Professional warranty

## SPFCS

- 12 VDC
- DUO Corner Amps (each color) 3/peak and 1.8/avg per corner
- SAE Class 1 Certified
- Size: 1-5/8" (41mm) H x 11-5/16" (287mm) D

#### MODELS



Legacy WeCan, Single Color	
GS4****	43-1/4" (110cm), one color
GS8****	48" (123cm), one color
GS2****	53-3/4" (136cm), one color



Replace \* symbol in model number with letter indicating color desired: A=Amber, B=Blue,


Additional models and options available, consult price list and/or WeCad™ software

WeCad is a lightbar designer which allows you to design your own custom lightbar. Once finished, WeCad will generate a bill of materials from which you can place your order. The program is available at: www.whelen.com

#### MODELS




Legacy WeCan, DUO+ Color	
GB4****	43-1/4" (110cm), one color
GB4###	43-1/4" (110cm), two color
GB8****	48" (123cm), one color
GB8####	48" (123cm), two color
GB2****	53-3/4" (136cm), one color
GB2####	53-3/4" (136cm), two color



R=Red, C=White Replace # in model number with interleaved color desired D=Red/White, E=Blue/White, F=Amber/White, J=Red/Blue, K=Red/Amber, M=Blue/Amber



# Liberty™ II Series (Patent Pending)



#### FEATURES

- SOLO models available in Low Current or WeCan®, DUO+ models available in WeCan
- Advanced Thermal Design reduces the stress on LEDs during extended dwell time
- Aluminum top repels hail and other environmental damages
- Center dividers with Liquid Injection Molded seals protect internal components from water intrusion
- One piece UNI-DOME construction with a single sealing point assures lightbar integrity in all weather conditions
- · Hard-coated lenses resist environmental damage from sand, sun, salt, and road chemicals
- Plug & Play into Whelen or vehicle manufactured controllers (WeCan only)
- Available with standard or low profile mounting feet
- · Available with Clear, Smoked, or color lenses
- · Optional photocell automatically dims the lightbar at night and still meets SAE Class 1 requirements in low power mode
- · Many options available; consult current price list or WeCad™ build-a-bar software
- Five year HDP® Heavy-Duty Professional warranty

## SPECS

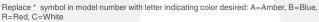
- 12 VDC
- SOLO Corner Amps 2/peak and 0.80/avg per corner
- DUO+ Corner Amps (each color) 3/peak 1.2/avg per corner
- SAE Class 1 Certified
- Size: 2-1/2" (64mm) H x 11-5/16" (287mm) D

#### MODELS

Liberty II SOL	Liberty II SOLO Low Current, Single Color		
IX4***	44" (110cm) Single Color, Red, Blue, Amber or White		
IX8****	48" (123cm) Single Color, Red, Blue, Amber or White		
IX2****	54" (136cm) Single Color, Red, Blue, Amber or White		
Liberty II SOL	Liberty II SOLO WeCan, Single Color		
IW4***	44" (110cm) Single Color, Red, Blue, Amber or White		
IW8****	48" (123cm) Single Color, Red, Blue, Amber or White		
IW2****	54" (136cm) Single Color, Red, Blue, Amber or White		



Liberty II DUO+ WeCan, Single Color	
IB4****	44" (110cm) Single Color, Red, Blue, Amber or White
IB8****	48" (123cm) Single Color, Red, Blue, Amber or White
IB2****	54" (136cm) Single Color, Red, Blue, Amber or White
Liberty II DUO+ WeCan, DUO+ color	
IB4###	44" (110cm) DUO+ Color, Red, Blue, Amber or White
IB8####	48" (123cm) DUO+ Color, Red, Blue, Amber or White
IB2####	54" (136cm) DUO+ Color, Red, Blue, Amber or White




Replace # in model number with interleaved color desired D=Red/White, E=Blue/White, F=Amber/White, J=Red/Blue, K=Red/Amber, M=Blue/Amber

WeCad is a lightbar designer which allows you to design your own custom lightbar.

Once finished, WeCad will generate a bill of materials from which you can place your order. The program is available at: www.whelen.com

# NEW Liberty™ II TRIO™ Series



#### FEATURES

- Available in preconfigured combinations
- Includes four corner TRIO Modules, alley lights, and Clear lenses
- 44" and 48" lightbar features 10 inboard modules and two 3-LED take-down lights
- 54" Lightbar features 14 inboard modules and two 3-LED take-down lights
- Advanced Thermal Design reduces the stress on LEDs during extended dwell time
- · Aluminum top repels hail and other environmental damages
- Center dividers with Liquid Injection Molded seals protect internal components from water intrusion
- One piece UNI-DOME construction with a single sealing point assures lightbar integrity in all weather conditions
- Hard-coated lenses resist environmental damage from sand, sun, salt, and road chemicals
- Plug & Play into Whelen WeCan® controllers
- Available with standard or low profile mounting feet
- · Available with Clear or Smoked lenses
- Optional Photocell automatically dims the lightbar at night and still meets SAE Class 1 requirements in low power mode
- Five year HDP® Heavy-Duty Professional warranty

#### SPECS

- 12 VDC
- TRIO Corner Amps (each color) 1.5/peak and 0.60/avg per corner
- SAE Class 1 Certified
- Size: 2-1/2" (64mm) H x 11-5/16" (287mm) D

#### MODELS

Liberty II TRIO1
Red/Blue with White Illumination
341 44" (110cm)

1341	44" (110cm)
I381	48" (123cm)
1321	54" (136cm)

## Liberty II TRIO4

Red/Blue with Amber Traffic Advisor and Green Command Corners and White Illumination Front Inboard

1344	44" (110cm)
1384	48" (123cm)
1324	54" (136cm)

#### Liberty II TRIO2

Red/Blue with Amber
Traffic Advisor™ and White
Illumination

illumination	
1342	44" (110cm)
1382	48" (123cm)
1322	54" (136cm)

#### Liberty II TRIO5

Red/Blue with White
Illumination to the Front and
Rear Corners and Red/Blue/
Amher Rear Inboards

7 (111001 11)	our imbourdo
1345	44" (110cm)
1385	48" (123cm)
1325	54" (136cm)



## Liberty II TRIO6

Liberty II TRI03

Red/Blue with Green

Command Corners and White

Illumination

Inboard

mboard		
1343	44" (110cm)	
1383	48" (123cm)	
1323	54" (136cm)	

Command Co	orners and whit
Illumination Fr	ont Inboards ar
Red/Blue/Amb	er Rear Inboar
1246	44" (110cm)

Red/Blue with Green

Red/blue/Amber Rear imboard		
I346	44" (110cm)	
1386	48" (123cm)	
1326	54" (136cm)	







# NEW Freedom® IV DYAD™ Series



#### FEATURES

- Linear Super-LED technology
- WeCan® DYAD two level technology (single or two color) allows for individual control of each level of each
- Low Current DYAD two level technology (single color) allows for individual control of each lighthead segment (2x2)
- Add up to 16 optional Linear Super-LED directional modules
- Advanced Thermal Design reduces the stress on LEDs during extended dwell time
- · Aluminum top repels hail and other environmental damages
- Center dividers with Liquid Injection Molded seals protect internal components from water infiltration
- One piece UNI-DOME construction with a single sealing point assures lightbar integrity in all weather conditions
- 100% solid-state electronics
- Available with Clear or Smoked lenses
- · Hard-coated lenses resist environmental damage from sand, sun, salt, and road chemicals
- Plug & Play into Whelen or vehicle manufactured controllers (WeCan® only)
- 17' passenger side cable
- Optional photocell automatically dims the lightbar at night and still meets SAE Class 1 requirements in low power mode
- Many options available; consult current price list or WeCad™ build-a-bar software
- Five year HDP® Heavy-Duty Professional warranty

## MODELS

Freedom IV DYAD, Low Current	
F4X4****	44-1/2" (113cm)
F4X8****	49-1/4" (125cm)
F4X2****	55" (140cm)
F4X0****	60" (152cm)
F4X7****	72" (183cm)

Freedom IV D	YAD, WeCan
F4W4***	44-1/2" (113cm)
F4W8****	49-1/4" (125cm)
F4W2****	55" (140cm)
F4W0****	60" (152cm)
F4W7****	72" (183cm)

Replace \* symbol in model number with letter indicating color desired: A=Amber, B=Blue, R=Red, C= White

WeCad is a lightbar designer which allows you to design your own custom lightbar.

Once finished, WeCad will generate a bill of materials from which you can place your order. The program is available at: www.whelen.com

#### SPECS

- 12 VDC
- Amps 1.68/peak and 0.67/avg per corner
- SAE Class 1 Certified
- Size: 3-3/4" (95mm) H x 12-1/2" (318mm) D

# Justice® WeCan® Series



#### FEATURES

- Available with 9 or 6 diode Linear-LED® corners
- · Individual control of each lighthead
- Plug & Play into Whelen WeCan® or vehicle manufactured controllers
- Extruded aluminum platform and Black polycarbonate base for added strength
- Hard-coated lenses resist environmental damage from sand, sun, salt, and road chemicals
- · Easily upgraded or serviced in the field
- 15' passenger side exit cable
- · Available with Clear, Smoked, or color lenses
- Many options available, consult price list and/or WeCad™ build-a-bar software
- Five year HDP® Heavy-Duty Professional warranty

#### SPECS

- 12 VDC
- 9 diode Linear-LED® Corner Amps, 1.5/peak and 0.6/avg per corner
- 6 diode Linear-LED Corner Amps, 1/peak and 0.4/avg per corner
- SAE Class 1 Certified
- Size: 2-1/4 (57mm) H x 12" (304mm) D

## MODELS

Justice WeCa	Justice WeCan, 9 diode Linear-LED Corners			
JV4*** 44" (112cm)				
JV8****	50-1/8" (132cm)			
JV2****	56-1/4" (152cm)			
JV0**** 62-3/8" (158cm)				

Justice WeCan, 6 diode Linear-LED Corners					
JY4***	44" (112cm)				
JY8****	50-1/8" (132cm)				
JY2****	56-1/4" (152cm)				
JY0****	62-3/8" (158cm)				







Replace \* symbol in model number with letter indicating color desired: A=Amber, B=Blue, R=Red, C= White

WeCad is a lightbar designer which allows you to design your own custom lightbar. Once finished, WeCad will generate a bill of materials from which you can place your order. The program is available at: www.whelen.com

# **NEW**Inner Edge® RTX Series



SOLO™ - Single color

DUO+™ - Two color interleaved TRIO™ - Three color interleaved

#### FEATURES

- Available with SOLO, DUO+, or TRIO interleaved Linear-LED® light modules
- · Drop-in lighthead tray is universal, allowing for easy serviceability
- · Vehicle specific housing minimizes flashback to vehicle passengers
- Meets SAE Class 1 and California Title XIII specifications
- Extra low profile, fully featured interior lightbars designed to blend with vehicles existing interior
- Hard-coated lenses minimize UV damage and resist
- Five year HDP® Heavy-Duty Professional warranty

RTX Trays					
ISTRAY6	6 Lamp Tray for SOLO lightheads				
ISTRAY8	8 Lamp Tray for SOLO lightheads				
IDTRAY6	6 Lamp Tray for DUO lightheads				
IDTRAY8	8 Lamp Tray for DUO lightheads				
ITTRAY6	6 Lamp Tray for TRIO lightheads				
ITTRAY8	8 Lamp Tray for TRIO lightheads				

RTX Lighthea	RTX Lightheads					
IES* One SOLO lighthead, Red, Blue, Amber, or Wh						
IED#	One DUO+ lighthead, Red, Blue, Amber, and/or White					
IETRBA	One TRIO lighthead, Red/Blue/Amber					
IETRCA	One TRIO lighthead, Red/White/Amber					
IETBCA	One TRIO lighthead, Blue/White/Amber					
IETRBC	One TRIO lighthead, Red/Blue/White					

















Replace \* symbol in model number with letter indicating color desired: A=Amber, R=Red, B=Blue, C=White Replace # in model number with interleaved color desired D=Red/White,

E=Blue/White, F=Amber/White, J=Red/Blue, K=Red/Amber, M=Blue/Amber

## MODELS

Vehicle Specif	Vehicle Specific Housing and Mounts					
IE37LR8	Chevy Caprice, 2011-2015, lower rear housing for six or eight modules					
IE37LRZ	Chevy Caprice, 2011-2015, lower rear housing for ten modules					
IE46LR8	Chevy Impala, 2014-2015, lower rear housing for six or eight modules					
IE46LRZ	Chevy Impala , 2014-2015, lower rear housing for ten modules					
IE45UR8	Chevy Tahoe/Suburban, 2015, upper rear housing for six or eight modules					
IE35LR8	Dodge Charger, 2011-2015, lower rear housing for six or eight modules					
IE35LRZ	Dodge Charger, 2011-2015, lower rear housing for ten modules					
IE34UR8	Ford Explorer, 2011-2016, Ford Police Interceptor Utility, 2013-2016, upper rear housing for six or eight modules					
IE38LR8	Ford Taurus, 2011-2015, Ford Police Interceptor Sedan, 2013-2015, lower rear housing for six or eight modules					
IE38LRZ	Ford Taurus, 2011-2015, Ford Police Interceptor Sedan, 2013-2015, lower rear housing for ten modules					

# Inner Edge® XLP Series



## MODELS

		Ford			
		TOTU			
Fusion, 2013-2015	Taurus, 2011-2015, Police Interceptor Sedan, 2013-2015	Explorer, 2011-2016, Police Interceptor Utility, 2013-2016	F-150, 2015	F-250/F-350, 2012-2015	Expedition, 2013-2015
	l	Jpper Front Series - 3-	LED - Low Current		
	Five lamp, upper fro	nt passenger side unit o	only, with one LED fla	ashing/take-down	
IX43UF5P	IX38UF5P	IX34UF5P	IX47UF5P	IX39UF5P	IX08UF5P
	Six	lamp, upper front pass	senger side unit only	(no take-down)	
IX43UF6P	IX38UF6P	IX34UF6P	IX47UF6P	IX39UF6P	IX08UF6P
Ten lamp, upper front two piece unit, individual driver and passenger side units, with two LED flashing/take-downs					
IX43UFZ	IX38UFZ	IX34UFZ	IX47UFZ	IX39UFZ	IX08UFZ
Tw	elve lamp, upper front two	piece unit, individual d	river and passenger	side units (no take-down	ıs)
IX43UFX	IX38UFX	IX34UFX	IX47UFX	IX39UFX	IX08UFX
					• • •
	]	DUO 6-LED Upper Fron	t Series - WeCan®		
	Six 6-LED	DUO lamps, upper fro	nt passenger side ur	nit only	
IW43UF6P	IW38UF6P	IW34UF6P	IW47UF6P	IW39UF6P	IW08UF6P
-	Twelve 6-LED DUO lamps, i	upper front two piece u	nit, individual driver	and passenger side units	3
IW43UFX	IW38UFX	IW34UFX	IW47UFX	IW39UFX	IW08UFX
				•	
		JO 6-LED Upper Front S			
		DUO lamps, upper fro			I
ID43UF6P	ID38UF6P	ID34UF6P	ID47UF6P	ID39UF6P	ID08UF6P
-	Twelve 6-LED DUO lamps, i	upper front two piece ui	nit, individual driver a	and passenger side units	3
ID43UFX	ID38UFX	ID34UFX	ID47UFX	ID39UFX	ID08UFX

# **Inner Edge® XLP Series**

#### FEATURES

- NEW 2015 Ford F-150 models now available
- Extra low profile, fully featured interior lightbars designed to blend with vehicles existing interior
- Available in 3-LED and 6-LED DUO<sup>™</sup> models
- DUO technology features your choice of warning color interleaved with White illumination in each light module
- Available in WeCan® or Low Current controlled models
- WeCan offers individual control of each warning portion of each module and controls groups of three White take-down light portions of the module. Low Current offers individual control of the warning or the take-down
- Meets SAE Class 1 and California Title XIII specifications
- Hard-coated lenses minimize UV damage and resist scratches
- Requires customer supplied switches or control head, purchased separately
- Five year HDP® Heavy-Duty Professional warranty

WeCad is a lightbar designer which allows you to design your own custom lightbar. Once finished, WeCad will generate a bill of materials from which you can place your order. The program is available at: www.whelen.com

	Chevrolet		Dodge			
Caprice, 2001-2015	Impala SSV & PPV, 2014-2015	Suburban/ Tahoe, 2015, Silverado 1500/2500/ 3500, 2014-2015	Charger 2011-2015	Dodge Ram, 2011-2015	Dodge Durango, 2013-2015	
		Upper Front Series -	3-LED - Low Current			
	Five lamp, uppe	er front passenger side un	it only, with one LED fla	shing/take-down		
IX37UF5P	IX46UF5P	IX45UF5P	IX35UF5P	IX42UF5P	IX44UF5P	
	Six laı	mp, upper front passenge	r side unit only (no take	e-down)		
IX37UF6P	IX46UF6P	IX45UF6P	IX35UF6P	IX42UF6P	IX44UF6P	
Ten lamp	, upper front two piece	unit, individual driver and	d passenger side units,	with two LED flashing/tal	ke-downs	
IX37UFZ	IX46UFZ	IX45UFZ	IX35UFZ	IX42UFZ	IX44UFZ	
T	welve lamp, upper front	two piece unit, individua	l driver and passenger s	side units (no take-down	s)	
IX37UFX	IX46UFX	IX45UFX	IX35UFX	IX42UFX	IX44UFX	
		DUO 6-LED Upper F	ront Series - WeCan			
	Six 6	S-LED DUO lamps, upper	front passenger side un	it only		
IW37UF6P	IW46UF6P	IW45UF6P	IW35UF6P	IW42UF6P	IW44UF6P	
	Twelve 6-LED DUO lam	nps, upper front two piece	e unit, individual driver a	and passenger side units		
IW37UFX	IW46UFX	IW45UFX	IW35UFX	IW42UFX	IW44UFX	
DUO 6-LED Upper Front Series - Low Current						
	Six 6	6-LED DUO lamps, upper				
ID37UF6P	ID46UF6P	ID45UF6P	ID35UF6P	ID42UF6P	ID44UF6P	
		nps, upper front two piece				
ID37UFX	ID46UFX	ID45UFX	ID35UFX	ID42UFX	ID44UFX	

# Outer Edge® Series



## FEATURES

- · Available in Red, Amber, Blue, or White
- Lightheads are fully encapsulated for moisture, vibration, and corrosion resistance
- Hard-coated lenses resist environmental damage from sand, sun, salt, and road chemicals
- Meets or exceeds SAE J845, SAE J595, and California Title XIII specifications
- Five year HDP® Heavy-Duty Professional warranty



- Two independent powder coated housings mount easily to the rear spoiler with screws
- Each housing supports three Micron™ lightheads
- Traffic Advisor<sup>™</sup> models include a control module



#### Rear Pillar

- Vehicle specific vacuum formed housings conform to vehicle back pillars
- Three Micron™ lightheads mount above each brake/tail/turn assembly

#### MODELS

Model	Series	Туре	Lightheads	Vehicle	VDC	Patterns
OE45UR6				Chevy Tahoe, 2015		
OE34UR6	Door Fooing	Warning		Ford Explorer, 2011-2016 Police Interceptor Utility, 2013-2016	12	25 Scan-Lock™
OE45UR6T	Rear Facing		3 Micron lightheads per section	Chevy Tahoe, 2015		
OE34UR6T		Traffic Advisor		Ford Explorer, 2011-2016 Police Interceptor Utility, 2013-2016		
RP45	Rear Pillar**	Warning		Chevy Tahoe, 2015		

Option	Option Description			
OEMCRN*	Warning Lighthead			
OEMCTA*	Traffic Advisor Lighthead			

Replace \* symbol in model number with letter indicating color desired: A=Amber, R=Red, B=Blue, C=White

Note: All Outer Edge orders require a corresponding Outer Edge worksheet which can be provided by your sales representative or local distributor

\*\* Note: Not yet available for 2016 Ford Explorer or Police Interceptor Utility

## Dash & Deck

# **Avenger**<sup>™</sup> Series

- SAE Class 1 Certified
- NEW Avenger TRIO<sup>™</sup> features three different color LEDs in the same module, providing the widest variety of color combinations available, including steady-burn override
- NEW Dual Avenger with two LR11 take-downs
- Single or dual Linear Super-LED® interior light
- · Snap-on polycarbonate hood
- Hard-coated lenses minimize UV damage and resist scratches
- Mounts via swivel/bail bracket with three suction cups
- AVN models include 10' cord with cigar plug with On/Off switch and pattern selection switch
- AVNS models include a pigtail for syncing multiple lights, and Scan-Lock<sup>™</sup> flash pattern control
- Available in Amber, Red, Blue, and White
- Five year HDP® Heavy-Duty Professional warranty



AVN2LRRB

Model	Lamp	Colors	Cable	Amps	VDC	Patterns	Size (with shroud)	
AVN1*	Single	R,B,A,W		0.95		27 Scan-Lock	2" (50mm) H x 5-1/2" (140mm) D	
AVN1#	Olligie	R,B,A,W Split	Cigar plug	0.70/Alternating 1.4/Simultaneous		54	x 5" (127mm) L	
AVN2**	Dual			1/Alternating 2/Simultaneous	9	Scan-Lock	2" (50mm) H x 5-1/2" (140mm) D x 9-3/4" (248mm) L	
AVNS1*	Single	R,B,A,W	Synchronized w/ 4 wire	0.95		34 Scan-Lock	2" (50mm) H x 5-1/2" (140mm) D x 5" (127mm) L	
AVNS2**	Dual		pigtail	1/Alternating 2/Simultaneous		69 Scan-Lock	2" (50mm) H x 5-1/2" (140mm) D x 9-3/4" (248mm) L	
AVNT1RBW		R/B/W; W override		0.40	12	26 Scan-Lock	2" (50mm) H x 5-1/2" (140mm) D x 5" (127mm) L	
AVNT1RBA	Single	R/B/A; A override						
AVNT1RAW	Jiligie	R/A/W; W override						
AVNT1BAW		B/A/W; W override					,	
AVNT2RBW		R/B/W; W override				55 Scan-Lock		
AVNT2RBA		R/B/A; A override	Cigar plug	0.80				
AVNT2RAW		R/A/W; W override	Olgai plug	0.00			0" (50) 11 5.4 (0"	
AVNT2BAW	Dual	B/A/W; W override					2" (50mm) H x 5-1/2" (140mm) D	
AVN2LRBB		B/B with W take-downs					x 9-3/4" (248mm) L	
AVN2LRRB		R/B with W take-downs		0.76/Warning		53		
AVN2LRRC		R/W with W take-downs		0.75/Take-downs		Scan-Lock		
AVN2LRRR		R/R with W take-downs						

Replace \* symbol in model number with letter indicating color desired: A=Amber, R=Red, B=Blue, C=White Replace # in model number with interleaved color desired D=Red/White, E=Blue/White, F=Amber/White, J=Red/Blue, K=Red/Amber, M=Blue/Amber

Option	Option Description
AVNBKT1	Low profile mounting bracket for AVN1/AVNS1/AVNT1
AVNBKT2	Low profile mounting bracket for AVN2/AVNS2/AVNT2

Option	Option Description
AVNBKT3	Visor mounting bracket (2 required for dual unit)
AVNBKT4	Adjustable height bracket kit for all models

## Dash & Deck

# SpitFire<sup>™</sup> Series

- SAE Class 1 Certified
- ION™ Super-LED® interior dash and deck light
- Fully encapsulated for moisture, vibration, and corrosion resistance
- Hard-coated lenses minimize UV damage and resist scratches
- Includes universal bracket, windshield suction cup mount
- Includes integral hood and 10' cord with cigar plug, On/Off switch with LED "On" indicator, and Scan-Lock™ pattern control switch
- Five year HDP® Heavy-Duty Professional warranty



Model	Technology	Amps	VDC	Patterns	Size
SFION*	0 150	0.46/avg		25 Scan-Lock single color	1-5/8" (41mm) H x 3-3/8" (86mm) D
SFION#	Super-LED	1/peak	12	69 Scan-Lock split color	x 5-1/8" (130mm) W

Replace \* symbol in model number with letter indicating color desired: A=Amber, B=Blue, R=Red, C=White, G=Green Replace # in model number with split color desired: D=Red/White, E=Blue/White, J=Red/Blue









# FlatLighter™ Series

- Visor mount interior light
- Includes Velcro mounting straps
- Includes 8' straight cord with cigar plug
- Hard-coated lenses minimize UV damage and resist scratches
- Available in Amber, Red, Blue, and White
- Five year HDP Heavy-Duty Professional warranty



Model	Technology	Amps	VDC	Patterns	Size
FLLED**	LED	0.8	12	21 Scan-Lock	4-1/2" (114mm) H x 1-1/4" (32mm) D x 13" (330mm) L

Replace \* symbol in model number with letter indicating color desired: A=Amber, R=Red, B=Blue, C=White

Option Model	Option Description
43LENS	400 Series color lens, customer installed

## Dash & Deck

# Dominator™ & Dominator Plus™ Series

- SAE Class 1 Certified
- Low profile surface mount housing designed for interior or exterior use
- Choice of TIR3<sup>™</sup> or LINZ6<sup>™</sup> modules
- Fully encapsulated for moisture, vibration, and corrosion resistance
- Internal self-contained electronics
- Hard-coated lenses resist environmental damage from sand, sun, salt, and road chemicals
- Slide bolt mount
- Extruded aluminum Black powder coated housing
- · Available in Amber, Red, Blue, and White
- 12 VDC
- Five year HDP® Heavy-Duty Professional warranty

ed		
Address of the same	DP2BR	
amage		
	DP6BBBRRR	

Model	Series	Technology	Lamps	Amps	Patterns	Mounting	Size	Length			
DP2**	Dominator Plus		2		7 Scan-Lock™			7" (178mm)			
DP4***		LINZ6	4	0.30/avg 0.75/peak				14" (356mm)			
DP6*****		Super-LED	6	per lamp				10 Scan-Lock			21" (533mm)
DP8§§§0			8				1-3/16" (35mm) H x 2-3/16" (55mm) D	28" (711mm)			
D2**			2	0.16/avg 0.4/peak per lamp	7 Scan-Lock			7" (178mm)			
D4****	Dominator	TIR3	4					14" (356mm)			
D6*****		Ominator Super-LED	6		10 Scan-Lock			21" (533mm)			
D8§§§0			8					28" (711mm)			

Replace \* symbol in model number with letter indicating color desired: A=Amber, B=Blue, R=Red, C=White Replace § symbol with number of color lightheads required. Order of colors are Red, Blue, Amber and White

Option Model	Option Description
DBKT3	Swivel mount bracket kit for D2, D4, DP2, DP4 Series only, customer installed
DBKT4	"L" angle mounting bracket kit, customer installed
DBKT5	Upper rear window bracket for Chevy Tahoe, 2008-2013 and Police Interceptor Utility, 2013-2016
DBKT6	Hatch mount bracket for 2008-2013 Chevy Tahoe, interior mount, D8 & DP8 only



# Vertex<sup>™</sup> Series

- Self-contained light with in-line lamp driver
- · Designed to mount in composite style headlight or taillight, or surface mount to exterior surfaces with flange mount option
- VHB models for factory prepped Ford Interceptor Sedans and SUVs
- Fully encapsulated for moisture, vibration, and corrosion resistance
- Hard-coated lenses resist environmental damage from sand, sun, salt, and road chemicals
- Integrate with other Whelen products through synchronize feature
- Clear outer lens, color LEDs
- NEW Go undercover with all new Smoked lenses. Consult price list for details
- Five year HDP® Heavy-Duty Professional warranty



**NEW** Smoked lens shown unlit with Black flange



VTX609B



VTXD609C with side reflector



Model	Optic	Technology	Mount	Color	VDC	FPM	Amps	Cable	Size
VTX609*	Omni-directional		49.11	R, B, A, and/or W	12	25 Scan-Lock™	.750/ peak .30/avg	9'	1" (26mm) H x 1-5/8" (41mm) Dia.
VTX609#	Directional/side emitting shield	Super-LED® -	1" Hole recess or Surface						
VTXD609*			(Mounting Purchased separately)						
VTXD609#									
VTX3609*	260° aida amittar		1" Hole recess						
VTX3609#	360° side emitter Omni-directional								2.0.
VHB609*			Curtoso						
VHB609#	Offilii-directional		Surface						

Replace \* symbol in model number with letter indicating color desired: A=Amber, B=Blue, C=White, R=Red Replace # in model number with letter indicating split color desired: D=Red/White, E=Blue/White, F=Amber/White, J=Red/Blue, K=Red/Amber, M=Blue/Amber

Option Model	Option Description
VTXFC	Chrome flange
VTXFB	Black flange

# Micron™ Series

- NEW Stud mount Micron allows for easy and simple surface mount installation
- Fully encapsulated for moisture, vibration, and corrosion resistance
- · Hard-coated lenses resist environmental damage from sand, sun, salt,
- Integrate with other Whelen products through synchronize feature
- NEW Go undercover with all new, SAE Class 1 Certified Smoked lenses. Consult price list for details
- Five year HDP Heavy-Duty Professional warranty



Model	Technology	Mount	Color	Lens	Flange	VDC	Amps	Patterns	Cable	Size	
MCRNS*			A, R,	Clear		Black					
MCRNSC*			B, W		Chrome	- 12			6" Pigtail	7/8" (23mm) H x 7/8" (23mm) D x 4" (102mm) L	
MCRNSK			A/R		Black		0.6/peak 0.24/avg	25 Scan-Lock			
MCRNSJ		Surface	B/R								
MCRNSD	Linear	Surface	W/R								
MCRNSCK	Super-LED		A/R								
MCRNSCJ			B/R								
MCRNSCD			W/R								
MCRNT*		Stud	A,R,B,W,								
MCRNT#			A/R, B/R, W/R		-						

Replace \* symbol in model number with letter indicating color desired: A=Amber, B=Blue, C=White, R=Red Replace # in model number with letter indicating split color desired: D=Red/White, J=Red/Blue, K=Amber/Red

Option Model	Option Description
MCRNB1	Black angle "L" mounting bracket
MCRNB2	<b>NEW</b> License plate bracket for two lights



# ION™ Series 🚕

- Hard-coated lenses resist environmental damage from sand, sun, salt, and road chemicals
- Integrate with other Whelen products through synchronize feature
- NEW Go undercover with all new, SAE Class 1 Certified Smoked lenses. Consult price list for details
- Five year HDP® Heavy-Duty Professional warranty



WIONSMR

#### **ION & WION**

- ION models feature TIR directional optics
- WION models feature wide-angle optics
- Available in single or split colors
- Includes steady-burn, alternating, and simultaneous patterns

# NEWION DUO™ & TRIO™ #DUO. #TRIO.

- Interleaved technology and new Linear-LED® optics
- DUO models feature independent control of color one and color two
- TRIO models feature any combination of color one, color two, or color three. Color three has steady-burn override



**NEW** Smoked lens shown unlit

with Black flange

Model	Optic	Technology	Mount	Color	Housing	VDC	Amps	Patterns	Cable	Certs	Size	
ION*				A,R,B,W						<b>B,C,D</b> (A/B/R)		
ION#	Directional			R/B, R/W, B/A						<b>C,D</b> (W)	1" (25mm) H x	
WION*	Wide-	Universal	A, R, B, W						B,C,D (A/R) B,C,D (B)	1-1/4" (32mm) D x 4" (101mm) L		
WION#	angle	Super-LED®		R/B, R/W, B/A			1/peak	25 Scan-		<b>C,D</b> (W)		
IONSM*	Divertional	Directional			A,R,B,W	DI I	12	0.40/avg	Lock™	6"	<b>B,C,D</b> (A/B/R)	
IONSM#	Directional		Surface, includes flange	R/B, R/W, B/A	Black	BIACK 12	12		Pigtail	<b>C,D</b> (W)	1-11/16" (43mm) H x 1-1/8" (28mm) D x 5-15/16" (150mm) L	
WIONSM*				A,R,B,W						B,C,D (A/R)		
WIONSM#	Wide- angle			R/B, R/W, B/A						B,C,D (B) C,D (W)	(100111111) 2	
12#				A/W, B/W, R/W, B/R, B/A			1/peak	69 Scan- Lock		B,C,D	1" (25mm) H x	
I3#			Linear-LED	R/B/W	R/B/W, R/B/A, R/A/W, B/A/W			0.40/avg per color	33 Scan- Lock		(A)	1-1/4" (32mm) D x 4" (101mm) L

Replace \* symbol in model number with letter indicating color desired: A=Amber, B=Blue, R=Red, C=White Replace # in model number with letter indicating split color desired: D=Red/White, J=Red/Blue, M=Blue/Amber











Option Model	Option Description
IONK1B	Swivel mount bracket, Black
IONGROM	Grommet mount kit
IONPEDB	Black pedestal mount

Option Model	Option Description
IONBKT1	License plate bracket for 2 lights
IONBKT2	Rear hatch bracket, 2013-2016 Ford Police Interceptor Utility for 6 lights
IONBKT4	Rear hatch bracket, 2013-2016 Ford Police Interceptor Utility for 2 lights
IONBKT5	Universal mount, reversed, remove screws without removing light
IONBKT6	Rear hatch bracket, 2015 Chevy Tahoe for 2 lights

# ION™ V-Series™

- Available in 3-in-1 combination warning, alley/flood, and puddle light or in single color warning only models
- Single color models have combination 180° and TIR directional warning
- Includes steady-burn, alternating, and simultaneous patterns
- Black, White, or Chrome housing
- Hard-coated lenses resist environmental damage from sand, sun, salt, and road chemicals
- Integrate with other Whelen products through synchronize feature
- NEW Go undercover with all new, SAE Class 1 Certified Smoked lenses. Consult price list for details
- Five year HDP® Heavy-Duty Professional warranty



Model	Optic	Technology	Mount	Colors	Housing	VDC	Amps	Patterns	Cable	Certs	Size								
IONV3*			Universal		Black		Warning 0.76, Alley 0.31, Puddle 0.12			C,D	1" (25mm) H x 2-3/16" (56mm) D								
IONV3*W			Oniversal	A, R, B, W	White				6"		x 4-1/16" (104mm) L								
IONSV3*	V-Series	Linear Super-LED®		warning with W	Black			25 Scan- Lock™											
IONSV3*W			Surface, includes flange	illumination	White	12					1-11/16" (43mm) H x 2" (50mm) D x 5-15/16" (150mm) L								
IONSV3*C					Chrome						, ,								
IONV1*			Universal	A, R, B, W	Black				Pigtail		1" (25mm) H x 2-3/16" (56mm) D								
IONV1*W			Universal		A, R, B, W								White						x 4-1/16" (104mm) L
IONSV1*	V-Series with directional	Linear and TIR Super-LED	Surface, includes flange			Black		1.147											
IONSV1*W					White						1-11/16" (43mm) H x 2" (50mm) D x 5-15/16" (150mm) L								
IONSV1*C					Chrome						, ,								

Replace \* symbol in model number with letter indicating color desired: A=Amber, B=Blue, R=Red, C=White

Option Model	Option Description
IONK1B	Swivel mount bracket, Black
IONGROM	Grommet mount kit
IONPEDB	Pedestal mount, Black

Option Model	Option Description
IONBKT1	License plate bracket for 2 lights
IONBKT2	Rear hatch bracket, 2013-2016 Ford Police Interceptor Utility for 6 lights
IONBKT4	Rear hatch bracket, 2013-2016 Ford Police Interceptor Utility for 2 lights
IONBKT5	Universal mount, reversed, remove screws without removing light
IONBKT6	Rear hatch bracket, 2015 Chevy Tahoe for 2 lights

# LINV2™ V-Series™

- · Combination 180° warning and puddle light
- Includes Black flange
- Fully encapsulated for moisture, vibration, and corrosion resistance
- Hard-coated lenses resist environmental damage from sand, sun, salt, and road chemicals
- Includes steady-burn, alternating, and simultaneous patterns
- Integrate with other Whelen products through synchronize feature
- NEW Go undercover with all new, SAE Class 1 Certified Smoked lenses. Consult price list for details
- Five year HDP® Heavy-Duty Professional warranty





Model	Optic	Technology	Mount	Color	VDC	Amps	Patterns	Cable	Certs	Size
LINV2*		Linear	Horizontal, surface	A, R,	12	0.75 Warning	25 Scan-Lock™	6" Pigtail	C.	1-1/2" (40mm) H x 1-5/8" (42mm) D x 3-7/8" (98mm) L
LINSV2*	V-Series	Super-LED®	Under surface mounting	B, W		0.12 Puddle			<b>D</b> (A)	1-1/8" (28mm) H x 2-13/16" (71mm) D x 2-7/8" (73mm) L

Replace \* symbol in model number with letter indicating color desired: A=Amber, B=Blue, R=Red, C=White







Option Model	Model	Option Description
RFLANGEC		Chrome plated flange kit
RFLANG2C		Chrome plated dual flange, 2 lightheads
RFLANG2B		Black dual flange, 2 lightheads
RGROMMET		Grommet mount kit (except LINSV2)
RBKT1		Mounting bracket, 1 lighthead
RBKT2		Mounting bracket, 2 lightheads
RBKT5		Under-the-side view mirror bracket, 18° downward housing, Chevy Tahoe, 2009-2013
RBKT6		License plate bracket, 2 lightheads, horizontal
RBKT7	LINV2	License plate bracket, 2 lightheads, vertical
RBKT10		Trunk mount bracket, pair, Dodge Charger
RBKT11		Above rear taillight bracket, pair, Ford F-150, 2013-2014
RBKT12		Above rear taillight bracket, pair, Ford F-250/350/450/550, 2013-2015
RBKT14		Above rear taillight bracket, pair, Chevy Silverado/GMC 1500, 2014-2015
RBKT16		Trunk mount bracket, pair, Ford Police Interceptor Sedan, 2013-2015
RBKT17		Above rear taillight bracket, pair, Dodge Ram, 2014-2015

Option Model	Model	Option Description
LSVBKT13		Under-the-side view mirror mount, pair, Chevy Silverado, 1500/2500, 2014-2015
LSVBKT34		Under-the-side view mirror mount, pair, Ford Explorer, 2011-2016, Police Interceptor Utility, 2013-2016
LSVBKT35		Under-the-side view mirror mount, pair, Dodge Charger, 2011-2015
LSVBKT37	LINSV2	Under-the-side view mirror mount, pair, Chevy Caprice, 2011-2015
LSVBKT38	LINSVZ	Under-the-side view mirror mount, pair, Ford Taurus, 2011-2015, Police Interceptor Sedan, 2013-2015
LSVBKT42		Under-the-side view mirror mount, pair, Dodge Ram 1500, 2011-2015
LSVBKT44		Under-the-side view mirror mount, pair, Dodge Durango, 2013-2015
LSVBKT45		Under-the-side view mirror mount, pair, Chevy Tahoe and Suburban, 2015

NOTE: Mounting available for Harley-Davidson® Motorcycles. Refer to current Price List or Whelen Motorcycle Brochure for more information

# V23, M2, & M4 Series

- Available with a patented Linear-LED® designed reflector assembly
- NEW M4 combination warning and driving light
- Hard-coated lenses resist environmental damage from sand, sun, salt, and road chemicals
- Surface mount via two screws
- · Lens and reflector are a sealed assembly
- M2 and M4 lightheads can integrate with other Whelen products through synchronize feature
- Built-in flasher models are synchronizable
- Includes California Title XIII compliant flash patterns
- M4 models available in 24 Volt, contact factory
- Five year HDP® Heavy-Duty Professional warranty



Model	Optic	Technology	Color	Lens	VDC	Flasher	Patterns	Amps	Certs	Size								
V23*TPB	V-Series™ (includes Black flange)		A, R, B, W				00	Warning 0.76/peak 0.30/avg,		2-11/16 " (68mm) H x								
V23*TPC	V-Series (includes Chrome flange)		warning with W illumination	Clear			26 Scan-Lock™	Take-down 0.62, Perimeter 0.12	C, D	1-1/2" (38mm) D x 4-1/4" (109mm) L								
M2*			A, R, B, W		25 Scan-Lock													
M2*C	Directional			Clear	-	Built-in	including steady-burn		D	2-1/2" (64mm) H x 4" (102mm) W x								
M2#			R/A, R/B, R/W				69 Scan-Lock	1/peak	B (R/A/B)									
M2W*												Color			26 Scan-Lock	0.45/avg	(R/A/B)	1" (25mm) D
M2W*C	Wide-angle		A, R, B, W	Clear		_	including steady-burn											
M2W#		Super-LED®	R/A, R/B, R/W		12		69 Scan-Lock											
M4* M4*C			A, R, B, W	Color			125 Scan-Lock	1.5/peak	B (A/B/W)									
M4#			R/A, R/B, R/W	Clear			64 Scan-Lock											
M4*S M4*CS	Directional		A, R, B, W Color	Requires flasher (Purchased separately)	-	0.6/avg	C,D (R/A/B)	3-3/8" (86mm) H x 5-1/2" (138mm) W x										
M4DW*			W with R or B			50	Warning & driving	1-3/8" (35mm) D	1-3/8 (3311111)									
M4DWJ			W with R/B split				Scan-Lock	1.0/peak 0.40/avg										
M4V2*	V-Series		A, R, B, W warning with W illumination	Clear		Built-in	25 Scan-Lock	Warning 1.0/peak 0.40/avg, Perimeter 0.77	Pending	3-3/8" (86mm) H x 1-7/8" (47mm) D x 5-1/2" (138mm) L								

Replace \* symbol in model number with letter indicating color desired: A=Amber, B=Blue, R=Red, C=White Replace # in model number with letter indicating split color desired: D=Red/White, F=Amber/White, J=Red/Blue, K=Red/Amber, M=Blue/Amber

	Optio	n Model		Ontion Description
V23	M2	M4	M4V2	Option Description
-	M2FC	M4FC	M4FC	Flange, Chrome
-	M2FB	M4FB	M4FB	Flange, Black
-	-	M4BRUSH	-	Brush guard, Black
-	-	M4FC400	M4FC400	Flange, Chrome, adapts M Series to 400 Series style lightheads
V23PEDB	M2PEDB	-	-	Pedestal mount kit, Black
V23PEDC	M2PEDC	-	-	Pedestal mount kit, Chrome
-	M2GROM	-	-	Grommet mount kit
-	-	M4CT15B	M4CT15B	Fog light mount for 2015 Chevy Tahoe, pair, Black
V23P20B	-	-	-	Angled surface mount, Black
V23P20C	-	-	-	Angled surface mount, Chrome

# SideKick<sup>™</sup> Series

- Available with ION™ standard warning, ION wide-angle warning, or ION V-Series™ three-in-one combination warning, alley/flood, and puddle light
- Hard-coated lenses resist environmental damage from sand, sun, salt, and road chemicals
- · Side fender mounted Black polycarbonate housing
- Easily installs without removing the fender
- NEW Go undercover with all new, SAE Class 1 Certified Smoked lenses. Consult price list for details
- Five year HDP® Heavy-Duty Professional warranty



SK01V3BB

Model	Optic	Technology	Color	Housing	VDC	Amps	Patterns	Cable	Certs	Size
SK01**	Directional		A, R, B, W				25			
SK01JJ			R/B			1.0/peak	69	10" 4-Wire	C	Fits
SK01W**	Wide-angle		A, R, B, W			.40/avg	25	pigtail		2013-2015 Ford Police
SK01WJJ	wide angle		R/B				69			Interceptor Sedan
SK01V3**	V-Series		A, R, B, W	D	12	.765 warning .31 alley .12 puddle	25	10" 6-Wire pigtail	C, D	
SK02**	D: 1: 1	Super-LED®	A, R, B, W	IGN 12						
SK02JJ	Directional		R/B			1.0/peak	69	10" 4-Wire	C	Fito.
SK02W**	Wide-angle		A, R, B, W			.40/avg	25	pigtail	U	Fits 2011-2015 Chevy
SK02WJJ		ao anglo	R/B				69			Caprice
SK02V3**	V-Series		A, R, B, W			.765 warning .31 alley .12 puddle	25	10" 6-Wire pigtail	C, D	

Replace \* symbol in model number with letter indicating color desired: A=Amber, B=Blue, R=Red, C=White



# Mirror-Beam™ Series

- Custom textured Black vacuum formed ABS housings fit over existing mirror glamour caps
- NEW Now available with ION™ V-Series™ 3-in-1 combination warning, alley/flood, and puddle light
- Hard-coated lenses resist environmental damage from sand, sun, salt, and road chemicals
- Includes multiple Scan-Lock<sup>™</sup> flash patterns (with Phase 1 and Phase 2 for alternating or simultaneously flashing lights) and steady-burn plus synchronize feature
- Available in split LED colors
- Optional color lenses are available for customer installation
- NEW Go undercover with all new, SAE Class 1 Certified Smoked lenses. Consult price list for details
- Five year HDP® Heavy-Duty Professional warranty



MBCC11JJ

Model	Series	Color	Amps	VDC	Patterns	Vehicle	Certs	Lighthead Size		
MBCC11**		A, R, B, W				Chara Caprica 2011 2015				
MBCC11JJ		R/B				Chevy Caprice, 2011-2015				
MBCT15**		A, R, B, W				Charac Tabaa 2015				
MBCT15JJ		R/B				Chevy Tahoe, 2015	_			
MBDC11**	ION	A, R, B, W	1.0/peak			Dodge Charger 2011 2015	B R/A/B/W,			
MBDC11JJ	ION	R/B	0.40/avg per lighthead			Dodge Charger, 2011-2015	R/A/B/W,	1" (25mm) H x		
MBFT11**		A, R, B, W	12			Ford Taurus, 2011-2015	10740711			
MBFT11JJ		R/B				Police Interceptor, 2013-2015				
MBFX11**		A, R, B, W		25	Ford Explorer, 2011-2016 Police Interceptor Utility,		4" (101mm) L			
MBFX11JJ		R/B			Scan-Lock	2013-2016				
VMCC11**						Chevy Caprice, 2011-2015				
VMCT15**						Chevy Tahoe, 2015				
VMDC11**	ION		.765 warning .31 alley			Dodge Charger, 2011-2015				
VMFT11**	V-Series	A, R, B, W	.12 puddle			Ford Taurus, 2011-2015 Police Interceptor, 2013-2015	С			
VMFX11**						Ford Explorer, 2011-2016 Police Interceptor Utility, 2013-2016				
MBPI06**	500 Series Linear Super- LED®		1.0/peak .40/avg			Chevy Impala, 2006-2015		1-5/8" (41mm) H x 5" (127mm) L		

Replace \* symbol in model number with letter indicating color desired: A=Amber, B=Blue, R=Red, C=White



# **OS™** Series

- Fully encapsulated for moisture, vibration, and corrosion resistance
- Hard-coated lenses resist environmental damage from sand, sun, salt, and road chemicals
- Includes Chrome flange
- · Clear outer lens, color LEDs
- 24 Volt models available, contact factory
- Five year HDP® Heavy-Duty Professional warranty



Model	Technology	Mount	Color	VDC	Amps	Patterns	Flasher	Cable	Size
0S*00FCR		Surface, includes	A, R,		60mA/peak 30mA/avg	Single flash	Built-in	6"	1" (25mm) H x
0S*00SCR	5mm LED	Chrome flange	B, W	12	30mA	Steady	Requires flasher (Purchased separately)	Pigtail	1-1/2"(48mm) W x 1/2" (13mm) D

Replace \* symbol in model number with letter indicating color desired: A=Amber, B=Blue, R=Red, C=White

## • • • •

# 3"Round & 4" Round Flat Lens

- Hard-coated lenses minimize environmental damage from sand, sun, salt, and road chemicals
- Fully encapsulated for moisture, vibration, and corrosion resistance
- Five year HDP Heavy-Duty Professional warranty

#### 3" Round

• Ultra thin depth at only 7/16" (12mm)

## Flat Lens 🚕

- TIR6™ Super-LED® with synchronize feature
- Supplied with adapter for PAR-36 (4-1/2") applications





2FR00ZRR

Model	Series	Technology	Mount	Color	VDC	Amps in mA	Patterns	Cable	Certs	Size
3S*00F*R	3"	LED warning	Surface	A,R,B		.50/peak .25/avg	1		<b>C,D</b> (Class 1, 2 & 3)	3"(76mm)
3SC0CDCR	Round	LED compartment	0411400	W	12	.36	steady	6"	-	Dia.
2F*00Z*R	4" Round	TIR6 Super-LED	Requires optional mounting	A, R, B, W	12	.8/peak .32/avg	25 Scan-Lock™	Pigtail	B, (A) C, D	4-1/4" (108mm) Dia. x 1-3/16" Depth

Replace \* symbol in model number with letter indicating color desired: A=Amber, B=Blue, R=Red, C=White Replace # in model number with letter indicating split color desired: D=Red/White, E=Blue/White, J=Red/Blue, K=Red/Amber



Option	Model	Outling Providetion
3"	4"	Option Description
3FLANGEC	-	Chrome plated flange
3GROMMET	-	Rubber grommet kit

# 3-1/2" Round & 4" Round Extended Lens

- Hard-coated lenses minimize environmental damage from sand, sun, salt, and road chemicals
- Fully encapsulated for moisture, vibration, and corrosion resistance
- Integrate with other Whelen products through synchronize feature
- Five year HDP® Heavy-Duty Professional warranty

## 3-1/2" Round

- · Solid or split color warning light
- Interleaved LEDs for combination warning and driving light

#### 4" Round Extended Lens

- Linear6<sup>™</sup> Super-LED® with synchronize feature
- Optional flasher simultaneously flashes or alternates multiple LED lightheads





Model	Туре	Technology	Mount	Color	VDC	Amps	Patterns	Cable	Certs	Size
PAR28*	3-1/2"		A, R, B, W		2/peak	25 Scan- Lock™		B, C,		
PAR28#	Round			R/B, R/W, B/W		.9/avg	69 Scan-Lock		D	3-1/2"
PAR28D*	3-1/2" Round		Fog light	W with B or R		1/peak	50 Coop Look		0 D	(89mm) Dia.
PAR28DJ	White Driving Light			W with B over R		.4/avg	50 Scan-Lock		C,D	
2E*00Z*R	4" Round		Requires	A, R, B, W			25 Scan-Lock		<b>B</b> (B/R),	
2E#00ZCR	Extended Lens	Linear6™	optional mounting	R/B, R/W, B/W	12		69 Scan-Lock	6"	C,D	
FEDC06*R		Super-LED	Dodge	A, R, B, W	12		25 Scan-Lock	Pigtail		
FEDC06#R	4" Round Extended		Durango, 2011-2015	R/B, R/W, B/W			69 Scan-Lock			4-1/4"
FDFP11*R	Lens with Fog			Driving with Interleaved R or B		2/peak .9/avg	25 Scan-Lock			(108mm) Dia. x 2" Depth
FDFP11JR	Light Mount,		Ford Expedition,	Driving with Interleaved B over R			69 Scan-Lock		B, C, D	Бори
FEFP11*R	Includes Mounting		2011-2014	A, R, B, W			25 Scan-Lock			
FEFP11#R				R/B, R/W, B/W			69 Scan-Lock			

Replace \* symbol in model number with letter indicating color desired: A=Amber, B=Blue, R=Red, C=White Replace # in model number with split color desired: D=Red/White, E=Blue/White, J=Red/Blue, K=Red/Amber

	$\bigcirc$		•

Option Model	Option Description
2GROMMET	Rubber grommet kit - for 2F and 2E Series only
2FLANGEC	Chrome flange kit - for 2F and 2E Series only
2FLANGEB	Black flange kit - for 2F and 2E Series only

# PAR-46 Hand Held Spot/Floodlights

- 90# pull magnet mount with 8' coiled cord and cigar plug
- Built-in push-button On/Off switch
- Hard-coated lenses resist environmental damage from sand, sun, salt, and road chemicals
- Five year HDP® Heavy-Duty Professional warranty

Model	Lamp Type	Color	Diodes	VDC	Amps	Mount
P46HHS	2° Spotlight	W	18	12	2.3	Hand held, includes magnet



# **PAR-46 Rubber Housing Spot/Floodlights**

- · Rubber stud/swivel housing
- · Available with or without lighthead
- DUO<sup>™</sup> 8° spotlight and warning light features independent control of each segment of the lighthead with spotlight override
- Hard-coated lenses resist environmental damage from sand, sun, salt, and road chemicals
- Five year HDP Heavy-Duty Professional warranty

Model	Lamp Type	Color	Diodes	VDC	Amps	Mount
P46SLCHG	2° Spotlight	W	9		2.3	
P46S3*H	DUO Color 8° Spotlight & Warning Light	W spotlight, R or B Warning	18 total, 12 White 6 color	12	Warning: 1/peak 0.40/avg, Spot: 1.4	Stud/swivel

Replace \* symbol in model number with letter indicating color desired: B=Blue, R=Red





- Direct replacement for outdated halogen lamps
- DUO 8° spotlight and warning light features independent control of each segment of the lighthead with spotlight override
- Hard-coated lenses resist environmental damage from sand, sun, salt, and road chemicals
- Five year HDP Heavy-Duty Professional warranty



 $\bigcirc$   $\bigcirc$   $\bigcirc$ 

Model	Lamp Type	Usage	Color	Diodes	VDC	Amps
P46SLC	2° Spotlight		W	9		2.3
P46FL*	8° Spotlight					
P46WL*	20° High x 60° Wide floodlight		A, B, R, W	18		1.9
P46S2*		Direct replacement	W spotlight, R or B		12	Marning
P46S2*3	DUO Color 8° Spotlight &		Warning	18 total, 12 White		Warning: 1/peak 0.40/avg,
P46S2X	Warning Light		W spotlight, California steady R	6 color		Spot: 1.4

Replace \* symbol in model number with letter indicating color desired: A=Amber, B=Blue, R=Red, C=White









# Pioneer Nano™

- Die-cast aluminum powder coated housing in Black or White
- Long life LED operation with low current draw and low operating temperature
- Hard-coated lenses resist environmental damage from sand, sun, salt, and road chemicals
- 8° spotlight pattern comes standard. Includes an additional 40° x 20° floodlight lens
- Optic lens changes easily via four screws in picture frame fixture
- Powder coated stainless steel bail bracket with 3/8" stud carriage bolt mount
- 24 Volt models available, contact factory
- Five year HDP® Heavy-Duty Professional warranty



Model	Diodes	Mount	Housing	Volts	Amps	Watts	Lumens	Size
NP3BW	2		White	12	1	12.8	1100	1-7/8" (48mm) H x 1-3/4" (44mm) D
NP3BB	S	Bail/stud	Black	12	I	12.0	1100	x 3-1/2" (89mm) L
NP6BW	c	Dall/Stuu	White	12	1.5	19.6	1800	2-5/8" (67mm) H x 1-3/4" (44mm) D
NP6BB	U		Black	12	1.3	19.0	1000	x 3-1/2" (89mm) L

# Pioneer Micro™

- Die-cast aluminum powder coated housing in Black or White
- Long life LED operation with low current draw and low operating temperature
- Hard-coated lenses resist environmental damage from sand, sun, salt, and road chemicals
- 8° spotlight pattern comes standard. Includes three additional optic lenses for a light pattern choice of:
  - 90° x 20° wide flood
  - 40° x 20° flood
  - 40° x 8° horizontal flood
- Optic lens changes easily via four screws in picture frame fixture
- Two mounts available:
  - Powder coated stainless steel bail bracket with 3/8" stud carriage bolt mount
  - Low profile pedestal/swivel available with Chrome or Black back cover and On/Off switch
- · 24 Volt models available, contact factory
- Five year HDP Heavy-Duty Professional warranty



Model	Mount	Housing	Volts	Amps	Watts	Lumens	Size	
MPBW	Bail/stud	White					4-1/4" (108mm) H x	
MPBB	Dall/Stuu	Black					2-7/8" (73mm) D x 4-3/4" (121mm) W	
MPPW		White						
MPPWCS		White with Chrome cover & On/Off switch	12	3.5	44.8	4100	8-11/16" (220mm) H x 3-1/4" (82mm) D x	
MPPB	Low profile pedestal/swivel	Black						
MPPBBS		Black with Black cover & On/Off switch					5-1/16" (129mm) W	
MPPBCS		Black with Chrome cover & On/Off switch						

# Pioneer SlimLine™

- Die-cast aluminum powder coated housing in White or Black
- Long life LED operation with low current draw and low operating temperature
- Hard-coated lenses resist environmental damage from sand, sun, salt, and road chemicals
- Single lamp models include an 8° spotlight pattern. Includes and additional 40°x 20° floodlight lens
- Dual lamp models include an 8° spotlight pattern. Includes an additional 40°x 20° floodlight lens and combination 8° spotlight/40°x 20° floodlight lens
- Bail bracket works for horizontal and vertical mounting positions
- 24 Volt models available, contact factory
- Five year HDP® Heavy-Duty Professional warranty






Model	Mount	Lamp	Housing	Volts	Amps	Watts	Lumens	Size	
PSL1B		Single	White		3	39.2	3600	3-1/4" (82mm) H x 2-1/8" (55mm) D x	
PSL1BB	Bail/stud	Sillyle	Black			00.2	3000	6-7/8" (175mm) W	
PSL2B	Daily State	Dual	White	0.4 70.0 70.0		7300	3-1/4" (82mm) H x 2-1/8" (55mm) D x		
PSL2BB		Dual	Black		6.1 78.3	7300	12-1/2" (317mm) W		
PSL1P		Cinalo	White	12	0	20.0	2600	5-5/8" (143mm) H x 2" (51mm) D x	
PSL1PB	Low profile	Single	Black		S	3 39.2 360		6-7/8" (175mm) W	
PSL2P	pedestal/swivel		White				-	5-5/8" (143mm) H x 2" (51mm) D x	
PSL2PB		Dual	Black		6.1	78.3	7300	12-1/2" (317mm) W	

## Traffic Advisors

# **LED Traffic Advisor**<sup>™</sup>

- 15' cable standard, extra length cables available
- · Black extruded aluminum housing
- Long life LED operation with low current draw and low operating temperature
- Hard-coated lenses resist environmental damage from sand, sun, salt, and road chemicals
- Fully encapsulated for moisture, vibration, and corrosion resistance
- Includes control head (not TAD models)
- Four operating modes: left, right, split, and flashing
- Rear dip switch provides 8 flash pattern choices
- Interior or exterior applications
- · Models with end flashers available
- Five year HDP® Heavy-Duty Professional warranty



Model	Technology	Modules	End Flasher	Mount	Control Head	VDC	Housing	Size H x D	Length	
TADP6		6			Requires optional TADCTL1 or customer supplied switches		Extreme low profile one piece		23" (58cm)	
TADP8	LINZ6™		_							
TADP8**	Dominator Plus™ Series	8	Yes					1-3/4" (44mm) H x 2-3/16" (55mm) D	30-7/8" (78cm)	
TAZ66		6							23" (58cm)	
TAZ86	LINZ6	INZ6 。	8	_						30-7/8" (78cm)
TAZ86**		0	Yes	Surface /					00 770 (700111)	
TAM65		6	_		TACTLD1		Low profile	2-7/8" (73mm) H x	36" (91cm)	
TAM85					slide bolt	included	12	flat style	2-1/6 (7311111) H X 2-1/4" (57mm) D	46-7/8" (119cm)
TAM85**	500 Series				_	Yes				one piece
TA4437M	TIR6™	8	_				Rectangular split 2 piece	2-1/2" (64mm) H x 4-7/16" (113mm) D	22-3/4" (58cm) each piece	
TAD6		6			Requires				23" (58cm)	
TAD8	TIR3				optional TADCTL1	optional				
TAD8**	Dominator™		Yes		or customer supplied switches		Extreme low profile one piece	1-3/4" (44mm) H x 2-3/16" (55mm) D	30-7/8" (78cm)	

Replace \* symbol in model number with letter indicating end flashers color desired: A=Amber, B=Blue, R=Red

Option Model	Option Description						
TACTLD1	Control head only for 6 & 8 lamp LED Traffic Advisor, includes remote flash control and end lamp enable/disable feature						
DELTALD1	Delete TACTLD1 from 6-8 lamp LED Traffic Advisor						
TAWPKT2	Waterproof butt splice upgrade kit for 8 lamp Traffic Advisor, factory installed						

Option Model	Option Description
TADCTL1	Control head for TAD/TADP Dominator Traffic Advisor only
TADSW1	On/Off non-lighted SPDT 20 amp switch for TADCTL1 Dominator control head
TADSW2	On/Off/On non-lighted SPDT 20 amp switch for TADCTL1 Dominator control head
TANBKT1	Bracket for top of vehicle, horizontal mounting

## Motorcycle

# Harley-Davidson® Police Lighting and Warning Products

Whelen has engineered a wide variety of specialized Harley-Davidson Police products to fully customize your fleet. Super-LÉD® lights and model specific mounting brackets provide maximum protection to the front, rear, and sides of your bike, getting you noticed at every angle. Emergency response microphones and sirens alert and aid the public. All are designed specifically for the 2014-2015 Road King and Electra Glide, resulting in the perfect fit and insuring your safety and visibility.

# 2014-2015 Harley-Davidson

For more information, request Whelen's Motorcycle catalog

## **Motorcycle Systems**

• The Molded Touring Box features a terminal block with fuses, 12 VDC receptacles, and a Strip-Lite™ brake/ tail with Amber turn lighthead. Six M4 Series Linear Super-LED lightheads mounted on the back and sides allow for the utmost visibility. Available with curb side, road side, or rear opening

M4B6R	Motorcycle box configured with six M4 series, right-hand (curb side) opening
M4B6L	Motorcycle box configured with six M4 series, left-hand (road side) opening
M4B6B	Motorcycle box configured with six M4 series, rear opening



## Windshield Light Array

- The Road King® Super-LED internal Light-Array features a steel bracket and custom molded, high impact polycarbonate housing to fit snug on the base of the windshield and holds five LINZ6™ lightheads
- The Electra-Glide® Super-LED external Light-Array features custom molded, high impact polycarbonate housing to fit snug on the base of the windshield without impeding the air duct and holds five Micron™ lightheads

M05ZB	Windshield light array for 2007-2015 Harley-Davidson Road King. Five Blue LINZ6s
M05ZJ	Windshield light array for 2007-2015 Harley-Davidson Road King. Five LINZ6s, Blue outboard and center and two Red in the center sections
M06MJ	Windshield light array for 2014-2015 Harley-Davidson Electra-Glide. Five Microns, Blue outboard and center and two Red in the center sections



M06MJ

## **Siren Amplifiers and Control Head**

WPA112	Waterproof 100 watt siren amplifier
WPA1	Full function control head only, weather resistant for WPA amp, includes a 7-1/2' cable, for handlebar and surface mounting (motorcycle)
WSMIC321	Microphone for WS321
WS321B14	WS321 siren amplifier mounting only, Black for 2014-2015 Harley-Davidson Road King and Electra-Glide



# CanTrol™ WC Light and Siren **Integration System**

- Program and control all the lighting, Traffic Advisors™ and siren functions in your vehicle
- WeCan® lightbar plugs directly into the amplifier/control module and is programmed by the CanTrol software
- Easy to configure using Windows application program via USB
- Eight inputs; four for use on positive or ground switching, and four for use on positive switching only
- Three analog inputs for temperature sensor, ambient light, etc.
- All outputs have diagnostic indicator
- Integrated Load Manager
- Integrated Shutdown Delay Timer allows system to operate for up to four hours after vehicle is turned off
- All outputs are fully configurable
- · All outputs can be conditionally activated, maintaining user situational awareness
- Output patterns can be synced to lightbar
- Operates one or two 100 watt siren speakers
- All outputs have both short circuit/over-current protection
- Meets or exceeds all applicable SAE, California Title XIII requirements with various Whelen speakers
- Five year warranty on amplifier



CANTROL



Model	Control Head	Amplifier Control Module	Traffic Advisor	Inputs	Outputs	Amps per Output	VDC	Micro- phone	Size
CANWC1	Choice of 3 listed below	Full function	TA module for Traffic Advisors that utilize a 9C cable. No separate controller needed	4 positive or negative, 4 positive & 3 analog; 11 total	43	32 @ 2.5A 3 @ .25A 8 programmable @ 10A	12.5	Standard with 20' extension cable included	3-1/8" (79mm) H x 7-5/8" (194mm) D x 11-1/2" (289mm) W

Option Model	Control Head Options	Size
CANCTL1	Includes 3-position slide switch, 18 push-buttons, standard microphone with extension cable	3-1/2" (89mm) H x 1-5/16" (33mm) D x 6-7/8" (174mm) W
CANCTL5	Includes hand held microphone and controller with 3 progressive push-buttons for light and siren control, and nine push-buttons	5-5/16" (135mm) H x 1-1/8" (29mm) D x 2-3/16" (56mm) W
CANCTL6	Includes 13 push-buttons, a 7 position rotary knob, and 3-position slide switch	3-1/2" (89mm) H x 1-5/16" (33mm) D x 6-7/8" (174mm) W

Option Model	Option Description
CANEM16	16 Output expansion module
CANLITEB	Light sensor in Black housing
CANLITEC	Light sensor in Chrome housing
CANTEMPB	Temperature sensor in Black housing
CANTEMPC	Temperature sensor in Chrome housing

Sold through Authorized CanTrol distributors



# CenCom® Sapphire™ Remote Light and Siren Control System

- Control warning lights, siren, and Traffic Advisor<sup>™</sup> functions from a single keypad
- Integrated WeCan® serial port for use with WeCan lightbars and Inner Edge® lightbars
- Four positive or negative inputs, twelve outputs
- LED indicator lights for simple troubleshooting
- · Easily accessible fuses and connections
- Heavy-duty power and output connectors
- Easy program configuration with CenCom Sapphire software, includes ability to configure lightbar via USB
- Each button is individually customizable
- Control head backlighting intensity can be adjusted
- Push-buttons include choice of function labels
- Available with or without integrated Traffic Advisor
- Optional 8 positive or negative input expansion module available
- Features integrated load management and shutdown delay timer
- Operates one or two 100 watt siren speakers
- Meets or exceeds all applicable SAE, California Title XIII requirements with various Whelen speakers
- · Five year warranty on amplifier





Model	Control Head	Traffic Advisor	Amps per Output	VDC	Microphone	Microphone Extension	Size		
CCSRN3									
CCSRN3A	3 Position slide switch	-					Siren Amplifier:		
CCSRNTA3	and 18 push-buttons	Includes Traffic			Standard		3-1/8" (79mm) H x 6-3/4" (171mm) D x 8-1/4" (210mm) W		
CCSRNT3A		Advisor module	1 @ 40A				0 1/4 (21011111) W		
CCSRN35	Hand held with 3 position	- 7 (7) 711A					Hand Held		
CCSRNT35	progressive push-button switches and 9 push-buttons	Includes Traffic Advisor module	4 @ 10 A 4 @ .25 A	12.5	Built into control head	20' Cable included	Control Head: 5-5/16" (135mm) H x 1-1/8" (29mm) D x 2-3/16" (56mm) W		
CCSRN36	3 sections with		1 @ 10 A Dry						
CCSRN3F	8 push-buttons, 3 position slide	-	1 @ 10 A Dry contact		Standard		Rectangular Control Heads: 3-1/2" (89mm) H x		
CCSRNT36	switch with a 7 position	Includes	relay						
CCSRNT3F	rotary knob, manual airhorn, plus 3 Traffic Advisor switches	Traffic Advisor module					1-5/16" (33mm) D x 6-7/8" (174mm) W		

Option Model	Option Description
CCTRIM	Trim Ring for semi-flush mounting of control head for CCSRN3,CCSRNTA3, CCSRN3A, CCSRN3A, CCSRN3A, CCSRN3A, CCSRN3F, CCSRN3F, CCSRN3F, CCSRN3F

# **Siren Amplifiers**

#### **HHS2200**

- The HHS220 is a programmable remote 200W siren/power control center with 8 high current outputs
- Programming is done on a PC or laptop and transferred via USB cable
- Hand held siren/light control with built-in microphone
- 12 illuminated push-buttons are programmable to selected
- Progressive three position push buttons replace slide switch for lighting control
- Meets Class A requirements of SAE, AMECA, and California Title XIII specifications

#### WSSC

- · Combination siren and speaker in a single compact unit
- Heavy-duty 30-watt amplified siren ideal for use on motorcycles, ATVs, snowmobiles, etc.
- Hands-free operation for Wail and Yelp tones lets you keep both hands steering while accessing warning tones
- Aluminum housing plus water-resistant connectors for vibration and moisture resistance
- Model WSSPA30 with Public Address and includes plug-in microphone





Model	Series	Siren Type	Total Current Draw (Amps)	Output Power (Watts)	VDC	Switches	Hands Free	Siren Tones	Microphone	Mount	Size
WSSC3		Combination remote siren/ speaker				Requires	Yes, for Wail	10 Plus Airhorn with override	-	Two way	4-5/16" (110mm) H
WSSPAG	WSS Series	Combination remote siren/ speaker with hand held microphone	2	30		customer supplied switches	and Yelp tones	10 Plus Airhorn with override and Public Address		"L" bracket	x 4-5/8" (118mm) D x 5-1/2" (138mm) W
HHS220	O HHS Series	Hand held controller with programmable siren/light control	8 @ 100w 16 @ 200w	1 or 2 100 Watt speakers	12	12 Programmable push-buttons, hand held with 3 position progressive push-button switches and 9 push-buttons	Yes, via horn ring or foot switches	4 Standard preset, including Airhorn, 37 total	Yes	Flange mount	Amp/Relay module: 2-1/2" (65mm) H x 7" (184mm) D x 8" (203mm) W Control head: 5-5/16" (135mm) H x 1-1/8" (28mm) D x 2-1/4" (57mm) W

Option Model	Option Description
WSSC30HK	Harness kit for synchronization of two WSSC30s
WSSMSW3	Motorcycle switch, 3-functions for siren, airhorn and lighting (5 amp max) for WSSC30 and WSSPA30

# 295 Series Electronic Sirens

- Meets California Title XIII and SAE J1849
- 295SSA1 can drive one 100 watt speaker. All other models can drive one or two 100 watt speakers
- Combination On/Off and horn ring transfer switch
- Solid-state over/under voltage shutdown and output short circuit protection
- Input polarity protection
- Models available with SI-TEST® a silent, self-diagnostic indicator of siren or speaker failure
- Recess or bail bracket for under dash mounting. Adjustable bail bracket allows mounting in a variety of positions
- · Locking quick disconnect plug
- Siren functions are backlit for ease of visibility
- 295SL models available in 24 Volt, contact factory

15	295SDA1 295SSA1
els	295SLSA1
Book of the state	295SL100 295SLSA6
_	

Model	Siren	Control	Switches	Current output	SI TEST	Siren Tones	Warranty	Size
295SDA1	Dual toned programmable remote amplifier and control head with lights and siren control	2 Separate siren amplifiers in one housing, supports 100 or 200 watt speakers	3 Position slide switch, 8 programmable	3-20 Amp		20 Scan-Lock™	2 Year	Control Head: 3-1/2" (89mm) H x 1-1/4" (32mm) D x 6-7/8" (219mm) W
295SSA1	Single tone programmable remote amplifier and control head with lights and siren control	1 Siren amplifier, supports 100 watt speakers	push-buttons, radio repeat button, and 6 siren control push-buttons	8-10 Amp	-	Includes radio repeat and PA	८ १६४।	Amplifier: 2-1/4" (57mm) H x 7-1/8" (189mm) D x 8-5/8" (219mm) W
295SLSA1	Self-contained	Selectable 100 or 200 watt speakers	7 Position tone rotary knob with volume control knob	-		17 Scan-Lock		2-1/2" (64mm) H x 6" (152mm) D x 5-1/2" (140mm) W
295SLSA6	Single self-contained unit with lights and siren control	9 Individually programmable switches, supports 100 or 200 watt speakers	7 Position tone rotary knob with volume control knob, 4 position slide switch for 3 primary warning and 5 push-button switches for secondary warning plus 1 momentary switch, manual tone and horn buttons	High current	Yes	17 Scan-Lock Includes radio repeat and PA	5 year HDP® Heavy-Duty Professional	3-5/16" (84mm) H x 7" (178mm) D x 6" (152mm) W
295SL100	Economical	Supports	7 Position tone rotary knob with manual tone button	Low		19 Scan-Lock		2-1/2" (64mm) H x
295SL101	self-contained	100 or 200 watt speakers	7 Position tone rotary knob with manual tone button and volume control knob	current	-	Includes radio repeat and PA	peat	5-1/2" (140mm) D x 6" (152mm) W

Option Model	Option Description
WPKM1	Park kill connection modules, 30 amp for 295SL100 and 295SL101

# Alpha<sup>™</sup> and Beta<sup>™</sup> Siren Amplifiers

- Alpha Series sirens let you cycle through two or three siren tones using horn or auxiliary control. For use in applications not requiring radio repeat or PA
- Beta Series 100 watt siren with public address features radio repeat and Hands-Free
- 24 Volt models available, contact factory



Model	Series	Siren Type	Output Power	VDC	Switches	Hands Free	Siren Tones	Microphone	Mount	Size
ALPHA12S	Alpha	Self- contained	100 watts	Power On/Off, 3 Position rocker switch and airhorn button		5 Scan-Lock™		Bail bracket	2-1/2" (64mm) H x 4-5/8" (117mm) D x 6" (152mm) W	
ALPHASL	Series	Remote	100 or 200 watts		Requires separate		15 Scan-Lock	-	Base mount flange	2-1/4" (54mm) H x 4-3/4" (120mm) D x 5" (127mm) W
BETA112R		Remote amplifier only	10	12	switches	Yes				2-3/8" (60mm) H x 5-1/2" (140mm) D x 7-1/8" (181mm) W
BETA2	Beta Series	Control head only  Requires BETA112R remote amplifier (purchased separately)	100 watts		7 Position tone rotary knob, volume control knob, lights/siren toggle switch and manual/airhorn toggle switch		5 Includes radio repeat and PA	Yes	Surface or recess	1-3/4" (44mm) H x 2" (64mm) D x 4-1/4" (108mm) W

Option Model	Series	Option Description
ALPHA1		Single rocker On/Off switch for use with Hands-Free operation
ALPHA2	Alpha	Single On/Off Hands-Free activation plus momentary for airhorn
ALPHA3	Series	Tone 1/Off/Tone 2 switch operation plus momentary switch for airhorn
ALPHA4	Switches	Three switch operation, one On/Off, one Tone 1/Hands-Free/Tone 2 plus momentary for airhorn
ALPHA5		Three position toggle switch, controls 3 siren tones and other warning lights or device
BETA2BKT	Beta	Flange mounting bracket for BETA2
BETAMIC	Series	Remote microphone for BETA112R (requires customer supplied switches)

# **Siren System and Speakers**

## Howler™ Series

- Howler system is an add-on to any 100/200 watt existing warning system
- Low frequency reverberating tones are able to penetrate high noise, traffic situations, and vehicles
- · Includes siren amplifier and one or two speakers
- · Works with most siren amplifiers
- Eight selectable tone durations

## SA315 Speaker

- SA315P Series high performance multi-port speaker
- For bumper, concealed, or flange mount
- Installs to vehicle's cross member in minutes





Model	Series	Speaker Type	No. of Speakers	Output Power	VDC	Housing	Mount	Size
HOWLER			2	200 Watts			See below	
HWLUNI							Includes universal mounting bracket	
HWLCC11		Low frequency		100 Watts	12	Speaker:	Includes bracket for Chevy Caprice, 2012-2015	Speaker: 7-1/4" (184mm) Dia. x 8-3/8" (213mm) D Amplifier: 2-1/4" (57mm) H x 4-3/4" (121mm) D x 5" (127mm) W
HWLFT11	Howler	reverberating add-on to existing warning system with 8 selectable	1			Black nylon composite  Amplifier:	Includes bracket for Ford Taurus, 2010-2015, Police Interceptor, 2013-2015	
HWLFE13		tone durations	·			Aluminum	Includes bracket for Ford Explorer & Utility 2013-2016 (with Fog Lights)	
HWLDC15						Includes bracket for Dodge Charger, 2015		
SA315P	Projector™ Series	High performance multi-port				Black nylon composite	See below	6-1/2" (165mm) H x 2-7/8" (74mm) D x 6-7/16" (164mm) W

Option Model	Series	Option Description					
HWLRB2		Bracket for Ford Expedition, 2008-2014					
HWLRB4		Bracket for Ford E-Series, 2008-2015					
HWLRB7		Bracket for Chevy Impala, 2008-2015					
HWLRB11		Bracket for Chevy Express G-Series, 2011-2015					
HWLRB13	Howler	Bracket for Ford Explorer, 2011-2016, Utility Police Interceptor, 2013-2016*					
HWLRB14	Howiei	Bracket for Dodge 4500, 2011-2015					
HWLRB19		Bracket for Chevy Silverado 1500, 2014-2015					
HWLRB20		Bracket for Chevy Tahoe, 2015					
HWLRB21		Bracket for Ford Taurus, 2010-2015, Police Interceptor, 2013-2015					
HWLRB22		Bracket for Ford F-250/F-350, 2011-2015					
HWLRB23		Universal mounting brackets, pair					

Option Mode	el Series	Option Description
SAK1		Universal "L" bracket
SAK23		Ford Expedition, 2007-2015
SAK37		Dodge Charger, 2011-2015
SAK39		Ford Taurus, 2010-2015, Police Interceptor, 2013-2015
SAK44		Ford Explorer, 2014-2016, Police Interceptor Utility, 2012-2016
SAK45	SA315P	Chevy Caprice, 2011-2015
SAK46	Projector	Chevy Impala, 2012-2015
SAK51		Ford Explorer, 2014-2016, Police Interceptor Utility, 2012-2016, passenger side, lower grille
SAK52		Ford Explorer, 2014-2016, Police Interceptor Utility, 2012-2016, driver side, lower grille
SAK55		Chevy Suburban/Tahoe, 2015, passenger side
SAK56		Chevy Suburban/Tahoe, 2015, driver side

Consult price list for a complete list of brackets

<sup>\* 2016</sup> without Fog Lights only

## Switches

# **Power Control Centers** and Switches

- · Adjustable bail bracket mounting
- Backlit function windows for choice of 72 standard press-on legend tabs
- Hand held or mounted to the dash or console, the WCC9 replaces the standard ECM (Electronic Control Module) on WeCan® lightbars
- Two year warranty





PCCS9LW



WCC9 WCC92

Model	Type and Usage	Switches	Output	LED "On" Indicator	VDC	Size
PCCS9RW	High current 9 position programmable switch box	One 3 position slide switch,	Nine 20 amp outputs 80 amp total max			1-5/8" (40mm) H x 6-1/4" (159mm) D x 6" (152mm) L
PCCS9LW	Economical control center for use with Freedom®, & Liberty II™ lightbars	6 push-buttons, all individually programmable	Nine 250mA max per output			1-5/8" (40mm) H x 4" (102mm) D x 6" (152mm) L
WCC9	Electronic control for Freedom and Justice® WeCan Lightbars	6 Push-buttons and	Serial control to	Yes	12	2-1/2" (64mm) H x
WCC92	Electronic control for Liberty II, Legacy®, and Freedom IV WeCan Lightbars	1 configurable 3 position slide switch (11 configurations)	lightbar			7/8" (22mm) D x 4-3/16" (106mm)L

Model	Туре	Usage	Switches	Switch Type	Illuminated
1SWITCH	"L" shaped	For 1 switch			
2SWITCH	aluminum	For 2 switches			
3SWITCH	switch bracket only,	For 3 switches	Optional	_	_
4SWITCH	choose switches from choices below	For 4 switches	Optional		
PC1		On/Off		SPST	Yes
PC2	Switch only	Momentary On		3731	-
PC3	with	On/Off/On	1 each	SPDT	Yes
PC4	15 amp contact	On/On		SFUI	
PC5		On/Off/On		DPDT	-

#### Elashers

Headlight/Grille, Taillight Flashers

- · Solid-state controlled relay output
- Molded polycarbonate housing
- Fully encapsulated for moisture, vibration, and corrosion resistance
- SSFPOSI6 is for the 2006-2015 Chevy Impala, 2011-2015 Chevy Caprice, and 2007-2015 Chevy Tahoe Police Package vehicles
- Two year warranty



Model	Usage	Lamp Load Type	Headlight Switching	Output Driver	Outlets	Outlet Switching	Watts per Outlet	VDC	Flash Patterns	Size
SSFPOS	Headlight/ grille light  Headlight/ taillight		Positive	100% solid-state	2 Outlets	1x1	160		7	7/8" (22mm) H x 2" (50mm) W x 2-3/4" (70mm) D
UHF2150A		Halogen, LED, or Super-LED®	Positive or negative	Relay			162	12	4	1-1/2" (38mm) H x 4-1/4" (108mm) W x 3" (76mm) D
SSFPOSI6			Positive	100% solid-state			160		7	7/8" (22mm) H x 2" (50mm) W x 2-3/4" (70mm) D

# **Police Equipment Interface Modules**

 Modules provide conditioned signals to and from the Police Equipment Interface Module and the specified vehicle, facilitating the installation of Whelen Hands-Free products

#### PEIMCT13

- For the 2013 Chevy Tahoe and 2013-2015 Caprice
- Switches four negative inputs to positive inputs
- Vehicle Speed Sense feature

#### PEIMFI13

- For the 2013-2015 Ford Police Interceptor Sedan or Utility
- Steering Wheel Auxiliary Switch Interfacing will convert the Ford auxiliary switch signals from ground to positive 12 volt, simplifying installation with Whelen CenCom Sapphire™ or CanTrol® WC. Changing these signals allows the end user or installer to forego using external relays when integrating CenCom™ and CanTrol
- Vehicle Speed Sense feature



## Lighting Certifications

B .... CAC, Title 13, Article 22 (Red, Blue and Amber lightheads)

#### Warning Lamps and Devices

- C .... **SAE J595** Flashing Warning Lamps for Authorized Emergency, Maintenance, and Service Vehicles (Jan 90)
- D .... SAE J845 360° Warning Devices for Authorized Emergency, Maintenance, and Service Vehicles (May 97) Class 1, Class 2, Class 3 (Includes selective coverage)
- E..... SAE J1318 Gaseous Discharge Warning Lamp for Authorized Emergency, Maintenance, and Service Vehicles (May 98) Class 1, Class 2, Class 3

#### **Test Procedures and Materials**

- F..... **SAE J575** Test Methods and Equipment for Lighting Devices & Components for use on Vehicles less than 80" (2032mm) in Overall width (Jun 92)
- G .... SAE J2139 Test Methods and Equipment for Lighting Devices & Components for use on Vehicles greater than 80" (2032mm) in Overall width (Jan 96)
- H .... SAE J578 Color Specifications (Jun 95)

#### Signalling and Marking Lighting **Devices and Systems**

- I ..... FMVSS108 Federal Motor Vehicle Safety Standards
- J..... SAE J586 Stop Lamps for use on Motor Vehicles Less than 80" (2032mm) in Overall width (Sep 95)
- K .... SAE J585 Tail Lamps (Rear position Lamps) for Use on Motor Vehicles Less than 80" (2032mm) in Overall width (Dec 94)
- L.... SAE J588 Turn Signal Lamps for Use on Motor Vehicles Less than 80" (2032mm) in Overall width (Dec 94)
- M ... SAE J592 Clearance, Side Marker. Identification Lamps (Dec 94)
- N .... SAE J593 Back-up Lamps (Reversing Lamps) (Oct 95)
- N(A) SAE J593C Back-up Lamps (Reversing Lamps) (Feb 68)
- O .... SAE J914 Side Turn Signal Lamps for Vehicles less than 36' (12m) in Length (Jan 95)
- P .... SAE J1432 High Mounted Stop lamps for Use on Vehicles 80" (2032mm) or More in Overall Width (Sept 97)

- SAE J1889 LED Lighting Devices (Jun 99)
- R .... SAE J1957 Center High Mounted Stop Lamp Standard for Vehicles Less than 80" (2032mm) in Overall Width (Jun 93)
- S .... SAE J2039 Side Turn Signals Lamps for Large Vehicles (Jun 94)
- T..... SAE J2040 Tail Lamps (Rear Position Lamps) for Use on Vehicles 80" (2032mm) or More in Overall Width (Apr 99)
- U.... **SAE J2042** Clearance, Side marker, and Identification Lamps for Use on Motor Vehicles 80" (2032mm) or More in Overall Width (Jun 96)
- V .... SAE J2261 Stop Lamps and Front and Rear-Turn Signal Lamps for Use on Motor Vehicles 80" (2032mm) or More in Overall Width (Mar 96)
- X .... SAE J1398 Stop Lamps for Use on Motor Vehicles 80" (2032mm) or More in Overall Width
- Y .... SAE J1395 Turn Lamps for Use on Motor Vehicles 80" (2032mm) or More in Overall Width

## Product Index

0	0S™ Series Lightheads	23
2	295 Series Siren	33
3	3" Round Lightheads 3-1/2" Round Lightheads	23 23
4	4" Round Lightheads	23-24
A	Alpha™ Siren Amplifiers Avenger™ Series Lights	34 13
В	Beta™ Siren Amplifiers	34
С	CanTrol <sup>®</sup> WC Integration System CenCom Sapphire™ Control System Combination Hand Held/Self-Contained Sirer	30 31 32
D	Dominator™ & Dominator Plus™ Series	15,26
E	Economical Sirens	65
F	Flashers FlatLighter™ Series Lights Freedom® IV DYAD™ Series Lightbars	37 14 7
Н	Howler™ Siren System	35
I	Inner Edge® RTX Lightbars Inner Edge XLP Lightbars Interior Lighting ION™ Series Lightheads ION V-Series™ Lightheads	9 10-11 54-55 17 18
J	Justice® Series Lightbars	8
L	Legacy™ Series Lightbars Liberty™ II Series Lightbars Liberty II Trio Series Lightbars LINV2™ V-Series™ Lightheads	4 5 6 19

M	M Series Lightheads Micron™ Series Lightheads Mirror-Beam™ Series Motorcycle Lighting and Warning	20 16 22 29
0	Outer Edge® Lightbars	12
P	PAR-46 Hand Held Spot/Floodlights PAR-46 Rubber Housing Spot/Floodlights PAR Replacement Lamps Pioneer Micro™ Pioneer Nano™ Pioneer SlimLine™ Police Interface Modules Power Control Centers	25 25 25 26 26 27 37 36
S	SA315 Siren Speaker SideKick™ Series Siren Systems and Speakers SlimLighter™ Series Lights SpitFire™ Series Strip-Lite™ Series Lightheads	35 21 66 19 14 47
Т	Traffic Advisors™	28
V	Vertex™ Series Lightheads V23 Series Lightheads	16 20
W	WSSC Siren/Speaker Combination	32





51 Winthrop Road Chester, Connecticut 06412-0684 (860) 526-9504 www.whelen.com

## ISO 9001 Registered QMS

Distributed by:		



